




ABOUT ARTICOLO

Articolo is a design studio that reveres the ethereal nature of light through a commitment to artisanal craft and quality workmanship. With showrooms in Melbourne Australia and New York City, the studio reflects founder and creative director Nicci Kavals' passion for the textural spirit of light; producing works that are internationally regarded for a contemporary, yet enduring aesthetic and the luxurious pairing of materials.



NICCI KAVALS



NICCI KAVALS

An influential design force for more than 25 years, Nicci Kavals is a designer driven by intuition, with a process that embodies an innate sense of unrestrained freedom.


Inspired by her singular vision to explore the ephemeral nature of light, every Articolo collection reflects Nicci's fascination with cultivating light, believing in its beauty and the role it plays in shaping mood and moment.

Nicci's vision is ever evolving, working alongside a global network of makers to craft pieces with true artisanal materiality and a distinctive design language.





Kane Architecture. Timothy Kaye Photograpl




INDOOR COLLECTION

Articolo Indoor collections honour simplicity of form and materiality, creating an enduring, timeless aesthetic. Imbuing each design with soulful poeticism, we elevate lighting with a design philosophy characterised by subtlety, proportion and a luxurious pairing of materials.

When lit, Articolo's sophisticated forms cast orchestral movement in an unparalleled play of light, harmonising with the surrounding interior while embodying both a sculptural and functional purpose.

\$\



12:40

12:40 is a harmonious fusion of architectural design and lighting innovation. Unique to this collection is the ability to expertly tailor the finish of the 12:40 shade to match the wall finish creating a seamless sculptural element that blurs the line between art and ambient lighting.

With a range of bespoke applied finishes available, as well as travertine, alabaster, cast glass and exquisite Italian timber veneers, the 12:40 sconce is a symbol of refined architectural elegance.

AVAILABLE FINISHES

FITTING

Brass

Bronze (pictured) Satin Nickel

Black Electroplate

SHADE COLOUR Alabaster (pictured right)

Travertine

Pale Veneer

Dark Veneer

Cast Glass (pictured left)
Blank (finish to be applied on-site)

Please visit articolostudios.com for finish references by collection.





WALL SCONCE



Z\Q

Q

WALL SCONCE



WALL SCONCE



AVAILABLE FINISHES

FITTING Brass Bronze (pictured) Satin Nickel

Black Electroplate

10

SHADE COLOUR

Alabaster Travertine (pictured) Pale Veneer Dark Veneer Cast Glass Blank (finish to be applied on-site) AVAILABLE FINISHES

FITTING Brass Bronze (pictured) Satin Nickel Black Electroplate SHADE COLOUR

Alabaster Travertine Pale Veneer (pictured) Dark Veneer Cast Glass Blank (finish to be applied on-site) WALL SCONCE



AVAILABLE FINISHES FITTING

Brass Bronze (pictured) Satin Nickel Black Electroplate

11

SHADE COLOUR

Alabaster Travertine Pale Veneer Dark Veneer (pictured) Cast Glass Blank (finish to be applied on-site) WALL SCONCE

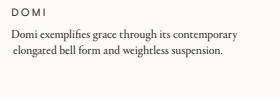


FITTING Brass Bronze (pictured) Satin Nickel Black Electroplate SHADE COLOUR

Alabaster Travertine Pale Veneer Dark Veneer Cast Glass

Blank (pictured with Venetian plaster)

(finish to be applied on-site)



 ${\it Please \ visit \ articolostudios.com \ for \ finish \ references \ by \ collection.}$





AVAILABLE FINISHES

FITTING

Brass Bronze (pictured) Satin Nickel

Black Electroplate
White Powder Coat
Black Powder Coat

SHADE COLOUR Clear (pictured)

Grey Snow Smoke

13

Drunken Emerald



ECLIPSE

Referencing a design language of earlier decades, Eclipse resonates with timeless contemporary clarity.





WALL SCONCE TALL



AVAILABLE FINISHES

FITTING

Anodised Black (pictured)

 * Custom finishes available on request:

Anodised Light Grey Dark Grey

Gun Metal

Light Brass

Dark Brass

SHADE COLOURS

2/3 Frosted Grey (pictured) 2/3 Frosted Smoke

2/3 White and Clear

AVAILABLE FINISHES

FITTING

Anodised Black (pictured)

*Custom finishes available on request:

Anodised Light Grey Dark Grey

Gun Metal

Light Brass Dark Brass


SHADE COLOURS

Grey Smoke

2/3 Frosted Grey (pictured)

2/3 Frosted Smoke

2/3 White and Clear





FINI

Fini's tumbled surface provides a nuanced light refraction which appears animated in its luminescence.

AVAILABLE FINISHES

FITTING

Brass

Bronze (pictured) Satin Nickel


Black Electroplate
SHADE COLOURS

Clear

Please visit articolostudios.com for finish references by collection.

WALL SCONCE





FIZI
Fizi's mesmerizing explosion of bubbles are suspended in champagne-like effervescence.



WALL SCONCE ON ROUND



WALL SCONCE ON FLAT



AVAILABLE FINISHES

Brass (pictured)
Bronze
Satin Nickel
Black Electroplate
White Powder Coat
Black Powder Coat

AVAILABLE FINISHES

Brass (pictured)
Bronze
Satin Nickel
Black Electroplate
White Powder Coat
Black Powder Coat

WALL SCONCE ON KICK



AVAILABLE FINISHES

FITTING

21

Brass (pictured)
Bronze
Satin Nickel
Black Electroplate
White Powder Coat
Black Powder Coat

STILTS WALL SCONCE



AVAILABLE FINISHES

FITTING

Brass (pictured) Bronze Satin Nickel Black Electroplate

ARM INLAY

Latte Leather Black Leather

DOUBLE BALL WALL SCONCE WITH KICK



TRIPLE BALL WALL SCONCE WITH KICK



AVAILABLE FINISHES FITTING

Brass
Bronze (pictured)
Satin Nickel
Black Electroplate
White Powder Coat
Black Powder Coat

AVAILABLE FINISHES

Brass Bronze (pictured) Satin Nickel Black Electroplate White Powder Coat Black Powder Coat

PENDANT SINGLE BALL



PENDANT TRIPLE BALL



AVAILABLE FINISHES

FITTING

23

Brass (pictured)
Bronze
Satin Nickel
Black Electroplate
White Powder Coat
Black Powder Coat

AVAILABLE FINISHES

Brass (pictured)

Bronze Satin Nickel Black Electroplate White Powder Coat Black Powder Coat



FIZI SLAB WALL SCONCE



FIZI SLAB PENDANT



AVAILABLE FINISHES

FITTING

Brass (pictured) Bronze

Satin Nickel

Black Electroplate

Note: Slab available in additional shade colours. See Slab collection on page 72/73.

AVAILABLE FINISHES

FITTING

Brass (pictured) Bronze

Satin Nickel Black Electroplate

Note: Slab available in additional shade colours. See Slab collection on page 72/73.

SHORT TABLE LAMP



TALL TABLE LAMP



AVAILABLE FINISHES

FITTING

Brass Bronze (pictured) Satin Nickel

STONE FINISH

Marble

Travertine (pictured)

FLEX CORD

Black White

25

Natural Linen (pictured)

Mid Grey Linen Black and White

AVAILABLE FINISHES

FITTING

Brass Bronze (pictured) Satin Nickel

STONE FINISH

Marble

Travertine (pictured)

FLEX CORD Black

White

Natural Linen (pictured) Mid Grey Linen Black and White





FLOAT Float evokes an inherent sense of refinement through its design cues of a bygone era.



SHORT HOVER WALL SCONCE



TALL HOVER WALL SCONCE



AVAILABLE FINISHES

FITTING

Brass (pictured) Bronze

Satin Nickel

Black Electroplate
SHADE COLOUR

Snow (pictured) Smoke

ARM INLAY

Latte Leather

AVAILABLE FINISHES

FITTING

Brass (pictured) Bronze

Satin Nickel Black Electroplate

SHADE COLOUR

Snow (pictured) Smoke

ARM INLAY

Latte Leather

GLIDE WALL SCONCE



PENDANT



AVAILABLE FINISHES

FITTING

Brass (pictured) Bronze

Satin Nickel Black Electroplate

SHADE COLOUR

Snow (pictured)

Smoke

Grey Clear

29

AVAILABLE FINISHES

FITTING

Brass (pictured) Bronze

Satin Nickel Black Electroplate White Powder Coat

SHADE COLOURS

Snow Smoke

Grey Clear (pictured)



INDI

Indi pairs historic craftsmanship and traditional handicrafts through the tactility of textured weaving, creating a contemporary modernism.



LARGE WALL SCONCE



LARGE PENDANT



AVAILABLE FINISHES

FITTING

Black Electroplate (pictured) White Powder Coat White Powder Coat with Brass Arm Black Powder Coat

SHADE COLOUR

Clear (pictured) Smoke Grey

FLEX CORD

Black (pictured) White Natural Linen Mid Grey Linen

Black and White

WEAVE COLOURS

Black (pictured) White Natural Sand Olive Teal

Bronze Satin Nickel Black Electroplate (pictured) White Powder Coat Black Powder Coat

AVAILABLE FINISHES

FITTING

Brass

SHADE COLOUR

Clear (pictured) Smoke Grey

WEAVE COLOURS

Black (pictured) White Natural Sand Olive Teal

EXTRA LARGE PENDANT



AVAILABLE FINISHES

FITTING

Brass Bronze (pictured) Satin Nickel Black Electroplate White Powder Coat Black Powder Coat

SHADE COLOUR

Clear (pictured) Smoke Grey

33

WEAVE COLOURS

Black (pictured) White Natural Sand Olive Teal

SHADE COLOUR

FITTING

Brass

AVAILABLE FINISHES

Bronze (pictured)

Black Electroplate

White Powder Coat

Black Powder Coat

Satin Nickel

Clear (pictured) Smoke Grey

EXTRA LARGE DOUBLE PENDANT



WEAVE COLOURS

Black (pictured) White Natural Sand Olive Teal



EXTRA LARGE TRIPLE PENDANT



AVAILABLE FINISHES

FITTING Brass

Bronze Satin Nickel

Black Electroplate (pictured) White Powder Coat

Black Powder Coat

SHADE COLOUR

Clear (pictured) Smoke Grey

34

WEAVE COLOURS

Black (pictured) White Natural Sand Olive Teal

TABLE LAMP



FLOOR LAMP



AVAILABLE FINISHES

FITTING

Brass Black Powder Coat (pictured) White Powder Coat

SHADE COLOUR

Clear (pictured) Smoke Grey

FLEX CORD

Black (pictured) White Natural Linen

Mid Grey Linen Black and White

WEAVE COLOURS

Black (pictured) White Natural Sand Olive Teal

AVAILABLE FINISHES FITTING

Brass

Black Powder Coat (pictured) White Powder Coat

SHADE COLOUR

Clear (pictured) Smoke Grey

FLEX CORD

Black (pictured) White Natural Linen Mid Grey Linen Black and White

WEAVE COLOURS

Black (pictured) White Natural Sand Olive Teal

for reference.

Note: All colours available individually, or in a 2/3 split combination. See page 92





LOOPI

Loopi is a romantic interpretation of linking fingers and the youthful sincerity of a 'pinky promise'.

AVAILABLE FINISHES

FITTING

Brass (pictured)

Bronze Satin Nickel Black Electroplate

SHADE COLOURS

Snow (pictured)

Please visit articolostudios.com for finish references by collection.





DOUBLE WALL SCONCE





39

LUMI

Cocooned in perfect symmetry, Lumi reimagines a traditional coachman's light to reflect a timeless and refined simplicity of form.

EXTRA LARGE PENDANT



AVAILABLE FINISHES

FITTING

Brass (pictured) Bronze

Satin Nickel

Black Electroplate White Powder Coat

SHADE COLOUR

Clear Snow (pictu

Snow (pictured) Smoke

Please visit articolostudios.com for finish references by collection.

 φ_{V}

DOUBLE EXTRA LARGE PENDANT



TRIPLE EXTRA LARGE PENDANT



AVAILABLE FINISHES

FITTING

Brass (pictured) Bronze

Satin Nickel Black Electroplate White Powder Coat

Black Powder Coat

SHADE COLOUR

Clear Snow (pictured) Smoke

AVAILABLE FINISHES

FITTING


Brass (pictured) Bronze Satin Nickel Black Electroplate White Powder Coat


Black Powder Coat

SHADE COLOUR

Clear

Snow (pictured) Smoke







LARGE PENDANT



LARGE WALL SCONCE



AVAILABLE FINISHES

FITTING

Brass
Bronze
Satin Nickel
Black Electroplate (pictured)
White Powder Coat
Black Powder Coa

SHADE COLOUR

Clear Smoke Grey (pictured)

42

INTERIOR SHADE COLOUR

Snow Frosted Smoke Smoke Grey (pictured) Frosted Grey

AVAILABLE FINISHES

Brass
Bronze
Satin Nickel
Black Electroplate (pictured)
White Powder Coat
Black Powder Coat

SHADE COLOUR

Clear Smoke Grey (pictured)

INTERIOR SHADE COLOUR

Snow Frosted Smoke Smoke Grey (pictured) Frosted Grey

FLEX CORD

Black (pictured) White Natural Linen Mid Grey Linen Black and White

TABLE LAMP





AVAILABLE FINISHES

FITTING

Brass Black Powder Coat (pictured) White Powder Coat

SHADE COLOUR

Clear Smoke (pictured) Grey

INTERIOR SHADE COLOUR

Snow Frosted Smoke Smoke (pictured) Grey Frosted Grey

43

FLEX CORD

Black (pictured) White Natural Linen Mid Grey Linen Black and White

AVAILABLE FINISHES

FLOOR LAMP

Brass Black Powder Coat (pictured) White Powder Coat

SHADE COLOUR

Clear Smoke (pictured) Grey

INTERIOR SHADE COLOUR

Snow Frosted Smoke Smoke (pictured) Grey Frosted Grey

FLEX CORD

Black (pictured) White Natural Linen Mid Grey Linen Black and White





MONI

Moni is defined by its fluid form created using a handcrafted artisanal technique refined over generations.



WALL SCONCE



PENDANT (AVAILABLE IN LARGE AND EXTRA LARGE)



AVAILABLE FINISHES

FITTING

Black Electroplate White Powder Coat

White Powder Coat with Brass Arm (pictured)

Black Powder Coat

SHADE COLOUR Clear & White

FLEX CORD

Black

46

White (pictured) Natural Linen

Mid Grey Linen

Black and White



AVAILABLE FINISHES

FITTING

Brass (pictured) Bronze Satin Nickel

Black Electroplate White Powder Coat

Black Powder Coat

SHADE COLOUR

Clear & White

DOUBLE EXTRA LARGE PENDANT



TRIPLE EXTRA LARGE PENDANT



AVAILABLE FINISHES

FITTING

Brass (pictured) Bronze

Satin Nickel Black Electroplate White Powder Coat

Black Powder Coat SHADE COLOUR

Clear & White

AVAILABLE FINISHES

FITTING

Brass (pictured) Bronze Satin Nickel

Black Electroplate

White Powder Coat Black Powder Coat

SHADE COLOUR

Clear & White



TABLE LAMP



FLOOR LAMP



AVAILABLE FINISHES

FITTING

Brass (pictured) Black Electroplate White Powder Coat Black Powder Coat

SHADE COLOUR

Clear & White

FLEX CORD

Black White

Natural Linen (pictured)

Mid Grey Linen Black and White

AVAILABLE FINISHES

FITTING

Brass (pictured) Black Electroplate White Powder Coat Black Powder Coat

SHADE COLOUR


Clear & White

FLEX CORD

Black White

Natural Linen (pictured) Mid Grey Linen

Black and White



оссні

Occhi offers a bold contrast and nuanced light refraction from the gently tumbled face of its circular form.

AVAILABLE FINISHES

FITTING Brass

Bronze (pictured) Satin Nickel Anodised Black


SHADE COLOUR


Satin Frost

Please visit articolostudios.com for finish references by collection.



MAXI WALL SCONCE





ORO

Step into a world where luxury and artistry intertwine, where light dances with golden hues, and every detail is meticulously crafted by artisan hands.

AVAILABLE FINISHES

FITTING

Brass Bronze

Please visit articolostudios.com for finish references by collection.

SINGLE BALL WALL SCONCE



DOUBLE BALL WALL SCONCE



LINK WALL SCONCE



AVAILABLE FINISHES
FITTING
Brass

Bronze

SINGLE BALL PENDANT



AVAILABLE FINISHES
FITTING
Brass
Bronze



 $oldsymbol{\psi}$



OVOLO

Ovolo is a sculptural form that typifies the artistry of Articolo's design philosophy. The striking organic glass form, mouth-blown in Murano, Italy is coupled with a handcrafted bespoke lock and key detail.

AVAILABLE FINISHES

FITTING

Brass (pictured) Bronze Satin Nickel

Black Electroplate

SHADE COLOUR
White (pictured)


Black

Please visit articolostudios.com
for finish references by collection.

WALL SCONCE PENDANT







59

SCANDAL

Scandal casts a slim and finely considered silhouette. Notable for its barrel-like cuff and inlay, Scandal's elongated proportions are the unification of luxurious crafts.



SCANDAL COLLECTION

MINI SHORT WALL SCONCE



MINI TALL WALL SCONCE



AVAILABLE FINISHES

FITTING

Brass (pictured) Bronze Satin Nickel

Black Electroplate

SHADE COLOUR Snow (pictured)

Clear Fluted

INLAY

Brass Mesh (pictured) Silver Mesh Rose Gold Mesh Latte Leather Black Leather

AVAILABLE FINISHES

FITTING

Brass (pictured) Bronze Satin Nickel Black Electroplate

SHADE COLOUR

Snow (pictured) Clear Fluted

INLAY

Brass Mesh (pictured) Silver Mesh Rose Gold Mesh Latte Leather Black Leather

SHORT WALL SCONCE



TALL WALL SCONCE



AVAILABLE FINISHES

FITTING

Brass (pictured)
Bronze
Satin Nickel
Black Electroplate

SHADE COLOUR

Snow Clear Fluted (pictured)

INLAY
Brass Mesh (pictured)
Silver Mesh

Rose Gold Mesh Latte Leather Black Leather

61

AVAILABLE FINISHES

FITTING

Brass (pictured) Bronze Satin Nickel Black Electroplate

SHADE COLOUR

Snow

Clear Fluted (pictured)

INLAY

Brass Mesh (pictured) Silver Mesh Rose Gold Mesh Latte Leather Black Leather



STAGGERED WALL SCONCE



STAGGERED PENDANT



AVAILABLE FINISHES

FITTING

Brass (pictured) Bronze Satin Nickel

Black Electroplate
SHADE COLOUR

Snow (pictured) Clear Fluted

INLAY

62

Brass Mesh (pictured) Silver Mesh Rose Gold Mesh Latte Leather Black Leather

AVAILABLE FINISHES

FITTING

Brass (pictured) Bronze Satin Nickel Black Electroplate

SHADE COLOUR

Snow (pictured) Clear Fluted

INLAY

Brass Mesh (pictured) Silver Mesh Rose Gold Mesh Latte Leather Black Leather

SHORT PENDANT



AVAILABLE FINISHES

FITTING

INLAY

Brass (pictured) Bronze

Satin Nickel Black Electroplate

SHADE COLOUR

Snow (pictured)

Brass Mesh (pictured) Silver Mesh

Rose Gold Mesh Latte Leather Black Leather

 $m{arphi}_{3}$

LONG PENDANT



AVAILABLE FINISHES

FITTING

Bronze

Satin Nickel

Black Electroplate

Brass (pictured)

SHADE COLOUR Snow (pictured)

INLAY

Brass Mesh (pictured)

Silver Mesh Rose Gold Mesh

Latte Leather

Black Leather

EXTRA LONG PENDANT



AVAILABLE FINISHES

FITTING

Brass (pictured) Bronze

Satin Nickel

Black Electroplate

SHADE COLOUR

Snow (pictured)

INLAY

Brass Mesh (pictured)

Silver Mesh Rose Gold Mesh

Latte Leather

Black Leather

Q



SLAB

Slab reflects sculptural art forms of wall and ceiling jewellery, with its jewel tone colours elegantly suspended in a solid glass sculptural form.

AVAILABLE FINISHES

FITTING

Brass (pictured left) Bronze (pictured right) Satin Nickel Black Electroplate

SHADE COLOUR

Fizi

Grey (pictured right)
Tea (pictured left)
Drunken Emerald Ocean


Please visit articolostudios.com for finish references by collection.





PENDANT





SLIM
Slim reinterprets a mid-century modernism in its architectural form and refined simplicity.

WALL SCONCE



SIDE x SIDE WALL SCONCE



AVAILABLE FINISHES

FITTING

Brass (pictured) Bronze Satin Nickel Black Electroplate

SHADE COLOUR

Snow (pictured)

Grey Clear

Natural Porcelain

Grey Porcelain Black Porcelain

AVAILABLE FINISHES

FITTING

Brass (pictured) Bronze

Satin Nickel Black Electroplate

SHADE COLOUR

Snow (pictured)

Grey Clear

Natural Porcelain

Grey Porcelain Black Porcelain

END TO END WALL SCONCE



PENDANT



AVAILABLE FINISHES

FITTING

Brass (pictured) Bronze

Satin Nickel Black Electroplate

SHADE COLOUR

Snow (pictured)

Grey Clear

71

Natural Porcelain

Grey Porcelain
Black Porcelain

AVAILABLE FINISHES

FITTING

Brass (pictured) Bronze Satin Nickel Black Electroplate

SHADE COLOUR

Snow (pictured) Grey Clear





TRILOGY

Trilogy manifests contemporary sophistication of yesteryear, drawing from art deco imaginings with staggered rods, jewel-like cuff detailing and mouth-blown orbs.



Please visit articolostudios.com for finish references by collection.

HORIZONTAL WALL SCONCE



AVAILABLE FINISHES

FITTING

Bronze

Satin Nickel Black Electroplate

Brass (pictured)

SHADE COLOUR

Fizi

Snow (pictured) Tea

Frosted Tea

Scandi Smoke

FITTING OPTIONS

6 ball 9 ball

12 ball (pictured)

WALL SCONCE



PENDANT



AVAILABLE FINISHES

FITTING

Brass (pictured) Bronze

Satin Nickel Black Electroplate

SHADE COLOUR

Fizi (pictured)

Snow

Tea Frosted Tea Scandi Smoke

AVAILABLE FINISHES

FITTING

Brass (pictured) Bronze

Satin Nickel Black Electroplate

SHADE COLOUR

Fizi (pictured) Snow Tea

Frosted Tea Scandi Smoke



Please visit articolostudios.com for finish references by collection.

HORIZONTAL PENDANT



AVAILABLE FINISHES

FITTING

Brass (pictured) Bronze

Satin Nickel

Black Electroplate

SHADE COLOUR

Snow (pictured)

Fizi Tea

Frosted Tea Scandi Smoke

STARBURST PENDANT



AVAILABLE FINISHES

FITTING

Brass (pictured) Bronze

Satin Nickel

Black Electroplate

SHADE COLOUR


Snow (pictured)

Tea

77

Frosted Tea Scandi Smoke

%



79

TUBI

Tubi has a captivating sense of contemporary nostalgia reflective of the most impactful global design movements from mid-century onwards, with an alluring profile and gilded materiality.



TUBI COLLECTION ${\it Please \ visit \ articolostudios.com \ for \ finish \ references \ by \ collection.}$

PENDANT



AVAILABLE FINISHES

FITTING

Bronze

Satin Nickel Black Electroplate

Brass (pictured)

SHADE COLOUR

Snow (pictured)

Clear Grey Smoke

WALL SCONCE





AVAILABLE FINISHES

FITTING

Brass Bronze (pictured)


Satin Nickel Black Electroplate

SHADE COLOUR

Snow (pictured left)

Clear (pictured right)

Grey Smoke



83

ROLO

Rolo is an elegant extended family of twelve variations on a sculptural form reminiscent of 1980s Milanese design, yet markedly contemporary. A range of finishes effects warm or cool accents as desired.



Please visit articolostudios.com for finish references by collection.

WALL SCONCE FACING FORWARD



WALL SCONCE FACING BACKWARD



AVAILABLE FINISHES

FITTING

Brass Bronze (pictured) White (Shoji) Powder Coat Black Powder Coat

SHADE COLOUR

Snow Smoke

84

FITTING OPTION

Dome Diffuser Glass Reflector (pictured)

Brass Bronze (pictured) White (Shoji) Powder Coat Black Powder Coat

AVAILABLE FINISHES

SHADE COLOUR

FITTING

Snow Smoke

LARGE DOUBLE DOWN PENDANT



EXTRA LARGE DOUBLE DOWN PENDANT



AVAILABLE FINISHES

FITTING

Brass Bronze (pictured) White (Shoji) Powder Coat Black Powder Coat

SHADE COLOUR

Snow Smoke

AVAILABLE FINISHES

FITTING

Brass Bronze (pictured) White (Shoji) Powder Coat Black Powder Coat

SHADE COLOUR

Snow Smoke





Please visit articolostudios.com for finish references by collection.

LARGE DOUBLE DOWN DOUBLE PENDANT



EXTRA LARGE DOUBLE DOWN DOUBLE PENDANT



AVAILABLE FINISHES

FITTING

Brass Bronze (pictured) White (Shoji) Powder Coat Black Powder Coat

SHADE COLOUR

Snow Smoke

86

AVAILABLE FINISHES

FITTING

Brass Bronze (pictured) White (Shoji) Powder Coat Black Powder Coat

SHADE COLOUR

Snow Smoke

LARGE UP DOWN PENDANT



EXTRA LARGE UP DOWN PENDANT



AVAILABLE FINISHES

FITTING

Brass Bronze (pictured) White (Shoji) Powder Coat Black Powder Coat

SHADE COLOUR

Snow Smoke

87

AVAILABLE FINISHES

FITTING

Brass Bronze (pictured) White (Shoji) Powder Coat Black Powder Coat

SHADE COLOUR

Snow Smoke

Ø\

ROLO COLLECTION Please visit articolostudios.com for finish references by collection.

MINI TABLE LAMP



Natural Linen (pictured)

Grey

AVAILABLE FINISHES FITTING Brass (pictured) Bronze

White (Shoji) Powder Coat Black Powder Coat

SHADE COLOUR

Snow

MEDIUM TABLE LAMP



FLEX CORD

Grey

Black

Natural Linen (pictured)

AVAILABLE FINISHES FITTING

Brass (pictured) Bronze White (Shoji) Powder Coat Black Powder Coat

SHADE COLOUR

Snow

LARGE TABLE LAMP



AVAILABLE FINISHES FITTING

Brass Bronze (pictured)

SHADE COLOUR

Snow

89



White (Shoji) Powder Coat Black Powder Coat

FLEX CORD Natural Linen (pictured) Grey Black

AVAILABLE FINISHES FITTING

EXTRA LARGE FLOOR LAMP

Brass Bronze White (Shoji) Powder Coat Black Powder Coat (pictured)

SHADE COLOUR Snow

Large Extra Large






OUTDOOR COLLECTION

Articolo Outdoor collections capture the design intention of our established body work through simplicity of form, materiality and an enduring aesthetic appeal, while being re-engineered to withstand outdoor environments.

The inherently sculptural forms and defining hallmarks of Articolo transcend seamlessly from indoor to outdoor spaces, creating atmospheric enhancement within organic and built exteriors, with subtlety, scale and sublime artisanal craftsmanship.





12:40

12:40 is a harmonious fusion of architectural design and lighting innovation. Unique to this collection is the ability to expertly tailor the finish of the 12:40 shade to match the wall finish creating a seamless sculptural element that blurs the line between art and ambient lighting.

With a range of bespoke applied finishes available, as well as travertine, alabaster, cast glass and exquisite Italian timber veneers, the 12:40 sconce is a symbol of refined architectural elegance.

WALL SCONCE



WALL SCONCE



Please visit articolostudios.com for finish references by collection.

AVAILABLE FINISHES

FITTING

Brass
Bronze (pictured)

*Electrophoretic finish

SHADE COLOUR

Alabaster

Cast Glass (pictured)

AVAILABLE FINISHES

FITTING

Bronze (pictured)


*Electrophoretic finish

SHADE COLOUR

Alabaster

Cast Glass Travertine (pictured)

\$\



BALL
The enduring design of Ball manifests through the simplicity of its hand-blown glass orbs.

Snow Please visit articolostudios.com for finish references by collection.

AVAILABLE FINISHES

FITTING

Anodised Black Anodised Bronze

SHADE COLOURS

WALL SCONCE

95



Z\o



ECLIPSE

Referencing a design language of earlier decades, Eclipse resonates with timeless contemporary clarity.





TALL WALL SCONCE



AVAILABLE FINISHES

FITTING

97

Anodised Black Anodised Bronze

SHADE COLOURS

2/3 Frosted Grey 2/3 Frosted Smoke (pictured) 2/3 White and Clear

AVAILABLE FINISHES


FITTING

Anodised Black Anodised Bronze

SHADE COLOURS

Grey Smoke 2/3 Frosted Grey 2/3 Frosted Smoke (pictured) 2/3 White and Clear





FLOAT

Float evokes an inherent sense of refinement through its design cues of a bygone era.

AVAILABLE FINISHES

FITTING

Anodised Black Anodised Bronze

SHADE COLOUR

Snow (pictured)

Grey

Clear

LENS

Flat Globe

Please visit articolostudios.com for finish references by collection.

SHORT HOVER WALL SCONCE



TALL HOVER WALL SCONCE





LUMI

Cocooned in perfect symmetry, Lumi reimagines a traditional coachman's light to reflect a timeless and refined simplicity of form.



FITTING

101

Anodised Black

Anodised Bronze





Grey

Grey Frosted Grey

AVAILABLE FINISHES FITTING Anodised Black

EXTRA LARGE WALL SCONCE

SHADE COLOUR Clear Smoke (pictured)


WALL SCONCE





Anodised Bronze INTERIOR SHADE COLOUR White Smoke (pictured) Frosted Smoke





MONI

WALL SCONCE

Moni is defined by its fluid form created using a handcrafted artisanal technique refined over generations.

${\it Please \ visit \ articolostudios.com \ for \ finish \ references \ by \ collection.}$

EXTRA LARGE WALL SCONCE







AVAILABLE FINISHES FITTING Anodised Black Anodised Bronze SHADE COLOUR Clear & White

102

FITTING



оссні

Occhi offers a bold contrast and nuanced light refraction from the gently tumbled face of its circular form.

AVAILABLE FINISHES

Anodised Black Anodised Bronze

SHADE COLOUR


Frost

Please visit articolostudios.com for finish references by collection.

WALL SCONCE



MAXI WALL SCONCE



Z\Q





Slim reinterprets mid-century modernism in its architectural form and refined simplicity.





XL WALL SCONCE



AVAILABLE FINISHES

FITTING

Anodised Black Anodised Bronze

SHADE COLOUR

Snow Grey

Clear

107

Black Porcelain Grey Porcelain (pictured)

Natural Porcelain

AVAILABLE FINISHES

Anodised Black

Anodised Bronze

SHADE COLOUR

Snow (pictured) Clear

\$\






LIGHTING FINISHES

We collaborate with a close network of craftsmen and women whose skill and talent we deeply respect. Our love for the artisanal nature of materiality in its different forms from the nuances of mouth-blown glass to solid metals, ceramics, stone and leather, is reflected in the human element of generational artisans whose value cannot be replicated though mass production.

Together we uphold ideas, exploration, creativity and curiosity as a collective, with a unified vision that ensures each finished piece is testament to the many minds and hands that have interpreted Nicci's unique design language.






ARTISANALLY ARTICOLO

As our glass shades are hand-crafted by master artisans, colours may vary subtly from website images. You will also see the maker's touch in the small bubbles and striations inherent to the process of creating mouth-blown glass. Similarly, metal finishes, particularly hand-rubbed bronze, may vary in tone from mid to dark bronze.

With these distinctions in mind, please know that we take every care to match glass colours and metal finishes for each order.









115

SPECIFICATIONS

Specification sheets are available for download on our website. Please locate the product you are interested in and simply download directly from the product page. CAD files are also available by request.

Care and warranty information is also available online.

ARTICOLOLIGHTING.COM







MELBOURNE

By Appointment

illis Street, Richmon

18 Willis Street, Richmond, VIC 3121 Australia +61 (3) 8595 8011 NEW YORK

By Appointment

1123 Broadway, Suite 201 New York, NY 10010 USA +1 (646) 971 0065