



ARTICOLO







MATERIALS & CARE GILLDE











LIGHTING FINISHES

We collaborate with a close network of craftsmen and women whose skill and talent we deeply respect. Our love for the artisanal nature of materiality in its different forms from the nuances of mouth-blown glass to solid metals, ceramics, stone and leather, is reflected in the human element of generational artisans whose value cannot be replicated though mass production.

Together we uphold ideas, exploration, creativity and curiosity as a collective, with a unified vision that ensures each finished piece is testament to the many minds and hands that have interpreted Nicci's unique design language.




























CARE & MAINTENANCE

METAL FINISHES

LINISHED BRASS WITH ELECTROPHORETIC CLEARCOAT

Gently clean any marks or blemishes with a warm damp soft cloth as required, ensure surface is dried completely.

Do not use solvents, abrasive cleaners or scourers on any Articolo products as this may affect the thickness of the coating over time.

MID BRONZE

Annually or as required, apply non abrasive wax (Renaissance wax) to the surface, wipe clean with a soft cloth.

Apply after installation & annually or as required. Do not use solvents, abrasive cleaners or scourers on any Articolo products as this may affect the thickness of the coating over time.

METAL PLATED FINISHES

ELECTROPLATE BLACK & SATIN NICKEL

Gently clean any marks or blemishes with a warm damp soft cloth as required, ensure surface is dried completely.

Do not use solvents, abrasive cleaners or scourers on any Articolo products as this may affect the thickness of the coating over time.

POWDER COATED FINISHES

BLACK ACE, GRAPHITE & WHITE

Gently clean any marks or blemishes with a warm damp soft cloth as required, ensure surface is dried completely.

Do not use solvents, abrasive cleaners or scourers on any electroplated Articolo products as this may affect the thickness of the coating over time.

ANODISED FINISHES

Regular use of a clean, damp cotton rag or microfiber cloth can be used to remove any dirt or dust on the surface.

If located in a marine environment, the fixture should be regularly wiped clean with a warm damp rag to avoid build-up of salt spray on the surface. Build-up of salt sediment and debris is detrimental to the finish.

Do not use solvents, abrasive cleaners or scourers on any Articolo products.

Never spray a high-pressure hose onto the fixture.

For 'stubborn' stains or build up, please contact Articolo.

OTHER FINISHES

GLASS

For clear glass and coloured glass, wipe gently with a soft, clean cloth moistened with warm water; 'Isocol' rubbing alcohol may alternatively be used.

For frosted or etched glass, dust gently with a duster or soft rag. Do not scrub frosted glass. Removable shades can be washed carefully in warm to hot water in the sink with minimal cleaning solution.

STONE

Gently clean any marks or blemishes with a warm damp soft cloth as required, ensure surface is dried completely.

VENEER

Dust gently with a soft rag or duster. Or, gently use a warm damp soft cloth as required, ensure surface is dried completely. Do not use commercial cleaning agents.

APPLIED FINISH

Dust gently with a soft rag or duster. Or, gently use a warm damp soft cloth as required, ensure surface is dried completely. Do not use commercial cleaning agents. OTHER FINISHES (CONT)

LEATHER

Dust gently with a soft rag or duster.

Do not use commercial cleaning agents.

MESH

Dust gently with a soft rag or duster.

Do not use commercial cleaning agents.

INDI WEAVE

Dust gently with a soft rag or duster.

Do not use commercial cleaning agents.

Ensure lights are turned off prior to cleaning or maintenance.

SUPPORT

Articolo celebrates the art of light through a commitment to artisanal craft and quality workmanship. Following these care and maintenance guidelines will ensure your piece maintains its appearance for many years to come.

If you have any questions regarding care and maintenance, please contact us and we will happily assist you:

+61 (3) 8595 8011 info@articolostudios.com



A S

ARTICOLOSTUDIOS.COM

MELBOURNE By Appointment

18 Willis Street Richmond, VIC 3121 +61 (3) 8595 8011 NEW YORK

By Appointment

1123 Broadway, Suite 201 New York, NY 10010 +1 (646) 971 0065

SALES@ARTICOLOSTUDIOS.COM

