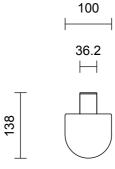


## 12:40 COLLECTION WALL SCONCE



510

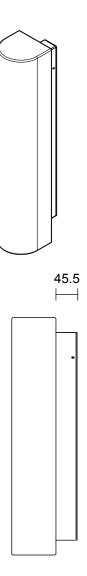
24V3

### ABOUT 12:40

12:40 is a harmonious fusion of architectural design and lighting innovation. Unique to this collection is the ability to expertly tailor the finish of the 12:40 shade to match the wall finish creating a seamless sculptural element that blurs the line between art and ambient lighting.

With a range of bespoke applied finishes available, as well as travertine, alabaster, cast glass and exquisite Italian timber veneers, the 12:40 sconce is a symbol of refined architectural elegance.

# ARTÌCOLO



## LEAD TIME 6 - 8 weeks

LIGHT SOURCE

## Standard 2700k LED Board

- 26W LED board
- Single Channel
- 2700K warm white
- 3000 lumens
- Dimmable

## Tuneable White LED Board

- 26W 700mA LED board 1800K candle light
- 4000K cool white
- 3000 lumens
- Dimmable

\* Light source option to be specified upon order placement

## INSTALLATION

Supplied with external driver

WEIGHT

8.5kg

## FITTING FINISHES

Brass Mid Bronze Satin Nickel Black Electroplate

SHADE COLOURS

Travertine Pale Veneer Brescia Super Matte Dark Veneer Portofino Super Matte Blank (to be custom finished on-site)

FITTING TYPE Backward-Emitting CERTIFICATION CE/AU

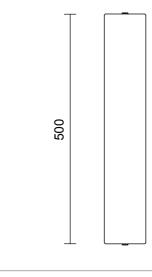
WARRANTY 3 years





90 58.2  $\vdash$ ۲

120.5



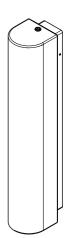
## ABOUT 12:40

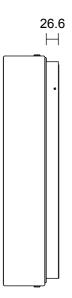
+V2

12:40 is a harmonious fusion of architectural design and lighting innovation. Unique to this collection is the ability to expertly tailor the finish of the  $12{:}4{\circ}$ shade to match the wall finish creating a seamless sculptural element that blurs the line between art and ambient lighting.

With a range of bespoke applied finishes available, as well as travertine, alabaster, cast glass and exquisite Italian timber veneers, the 12:40 sconce is a symbol of refined architectural elegance.

# ARTÌCOLO





## LEAD TIME 6 - 8 weeks

LIGHT SOURCE

#### Standard 2700k LED Board

- 22W LED board
- Single Channel
- 2700K warm white
- 3000 lumens

## Tuneable White LED Board

- 22W 700mA LED board
- 1800K candle light
- 4000K cool white 3000 lumens
- Dimmable

\* Light source option to be specified upon order placement

## INSTALLATION

Supplied with external driver

WEIGHT

8.5kg

## FITTING FINISHES

Brass Mid Bronze Satin Nickel Black Electroplate

SHADE COLOURS Alabaster Cast Glass

FITTING TYPE Forward-Emitting

CERTIFICATION CE/AU

WARRANTY

3 years

