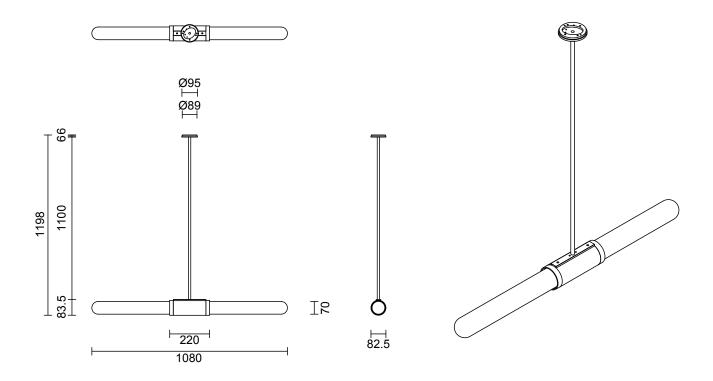


SCANDAL COLLECTION

SHORT PENDANT



2472

ABOUT SCANDAL

Scandal casts a slim and finely considered silhouette. Notable for its barrel-like cuff and inlay, Scandal's elongated proportions are the unification of luxurious crafts.

LEAD TIME

6 - 8 weeks

LIGHT SOURCE

2 x 12V 7W LED MR16 GU5.3 2700K warm white 1000 total lumen output Dimmable Lamps included

INSTALLATION

Supplied with external driver

ROD LENGTH

Rod lengths range between 400mm - 1600mm, in increments of 100mm.

WEIGHT

6kg

CERTIFICATION

CE/AU

WARRANTY

3 years

FITTING FINISHES

Brass Bronze* Satin Nickel Black Electroplate

* As Bronze is a hand applied finish the depth of colour will vary

INLAY

Brass Mesh Silver Mesh Rose Gold Mesh Latte Leather Navy Leather

SHADE COLOURS

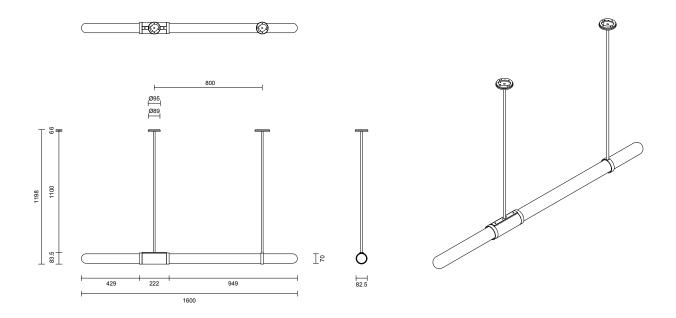
Snow





SCANDAL COLLECTION

LONG PENDANT



4/3

ABOUT SCANDAL

Scandal casts a slim and finely considered silhouette. Notable for its barrel-like cuff and inlay, Scandal's elongated proportions are the unification of luxurious crafts.

*Please note: The illumination from the long side of this fixture is generally considered insufficient for task lighting, say above a workbench. This is a decorative light and should be supplemented with downlights where necessary.

LEAD TIME

6 - 8 weeks

LIGHT SOURCE

2 x 12V 7W LED MR16 GU5.3 2700K warm white 1000 total lumen output Dimmable Lamps included

INSTALLATION

Supplied with external driver

ROD LENGTH

Rod lengths range between 400mm - 1600mm, in increments of 100mm.

WEIGHT

7kg

CERTIFICATION

CE/AU

WARRANTY

3 years

FITTING FINISHES

Brass Bronze* Satin Nickel Black Electroplate

* As Bronze is a hand applied finish the depth of colour will vary

INLAY

Brass Mesh Silver Mesh Rose Gold Mesh Latte Leather Navy Leather

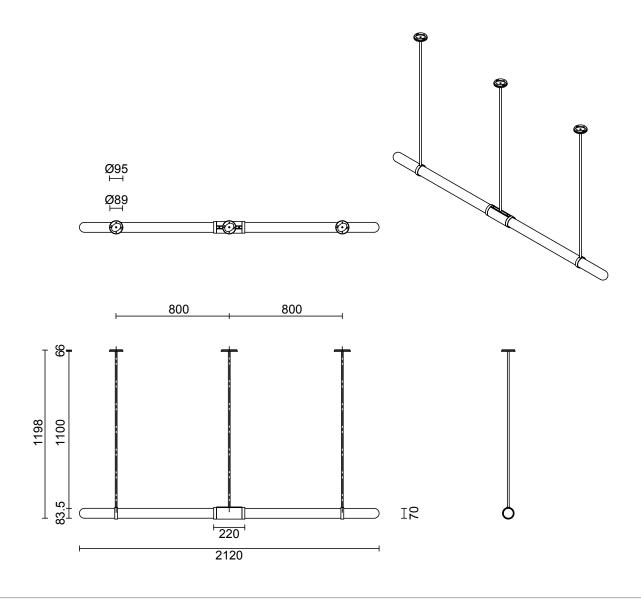
SHADE COLOURS

Snow





EXTRA LONG PENDANT



ABOUT SCANDAL

Scandal casts a slim and finely considered silhouette. Notable for its barrel-like cuff and inlay, Scandal's elongated proportions are the unification of luxurious crafts.

*Please note: The illumination from the long side of this fixture is generally considered insufficient for task lighting, say above a workbench. This is a decorative light and should be supplemented with downlights where necessary.

LEAD TIME

6 - 8 weeks

LIGHT SOURCE

2 x 12V 7W LED MR16 GU5.3 2700K warm white 1000 total lumen output Dimmable

Lamps included INSTALLATION

Supplied with external driver

ROD LENGTH

Rod lengths range between 400mm - 1600mm, in increments of 100mm.

WEIGHT

8kg

CERTIFICATION

CE/AU

WARRANTY

3 years

FITTING FINISHES

Brass Bronze* Satin Nickel Black Electroplate

* As Bronze is a hand applied finish the depth of colour will vary

$I\,N\,L\,A\,Y$

Brass Mesh Silver Mesh Rose Gold Mesh Latte Leather Navy Leather

SHADE COLOURS

Snow

